# **RF wireless Remote Controller**

**Classy Series** (R7,R7-1,R12,R17,R22)

-58 5mm-



Dimension

107mm

\_58.5mm

### Summary

- . Match with our dual color controllers or smart LED lamps.
- Single zone, four zone and eight zone version are available.
- Adopt 2.4GHz wireless technology, remote distance up to 30m.
- . CR2032 button battery power supply.
- Operate with LED indicator light.
- . Each remote can match one or more receiver.

#### **Technical Parameters**

- . Output signal: RF(2.4GHz)
- Working voltage: 3VDC(CR2032)
- Working current: < 20mA
- Standby current: R7,R7-1: < 10μA
- R12,R17,R22: < 4μA
   Standby time: R7,R7-1: 6 months
- R12,R17,R22:12 months
   Remote distance: 30m
- Working temperature: -30°C~55°C
- -----
- Dimension: L107×W58.5×H9mm
- Weight: 34g

## Match method

#### For controller with match key

- Match: Short press match key, within 5s, press any key of the remoter.
- Delete: Long press match key for 5s, delete all matched remoters.

#### For panel controller

- Match: Turn on light, turn off, immediately press on/off key for 5s, within 5s, press any key of the remoter.
- Delete: Turn on light, turn off, immediately press on/off key for 10s, delete all matched remoter.

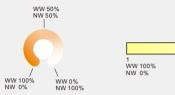
#### For smart lamp or controller without match key

- Match: Switch off the power, then switch on power again,
  - short press on/off key 3 times on the remoter quickly within 5s after power on, the link is done once the light blinks 3 times.
- Delete: Switch off the power, then switch on power again, short press on/off key 5 times on the remoter quickly within 5s after power on, the unlink is done once the light blinks 5 times.

Note: 4/8 zone remoter must use zone key match each zone receiver.

## **Key Function**

Color temperature adjustment by touch color wheel or press color temperature +/- key





#### R7 4 zone CCT remoter



On/Off: Short press turn on/off current zone light, long press 2s turn off all zone light.

1,2,3,4 zone: Short press select and turn on zone light, long press 2s turn off zone light.

Continuous short press multiple zone key,

can synchronous select multiple zone.

Color wheel: Touch to change current zone color temperature.

Bright+/-: Adjust brightness for current selected zone, short press 10 levels.

long press 1-5s continuous 256 levels adjustment.

3 Scene: Short press run the scene, long press 2s save. 4 zone run or save synchronously.

#### Note: Before the first use, please remove the insulating film on the battery.

**Note**: To extend battery life, no touch or press key operation after a few seconds, the touch wheel will enter sleep state, you need press any key to make touch wheel quit sleep state.

#### R7-1 Single zone CCT remoter



On/Off: Turn on/off light.

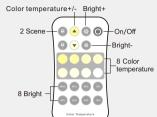
Color wheel: Touch to change color temperature. Bright+/-: Adjust brightness, short press 10 levels, long press 1-5s continuous 256 levels adjustment. 100%,55%: Get 100% or 50% brightness directly.

WW: Get warm white directly.

NW: Get cold white directly.

3 Scene: Short press run the scene, long press 2s save.

# R12 Single zone CCT remoter



On/Off: Turn on/off light.

Color temperature+/-: Adjust color temperature, short press 11 levels.

long press 1-5s continuous 256 levels adjustment.

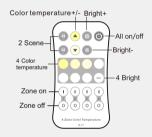
Bright+/-: Adjust brightness, short press 10 levels. long press 1-5s continuous 256 levels adjustment.

8 color temperature: Get 8 kinds color temperature directly.

8 bright: Get 8 kinds brightness directly.

2 Scene: Short press run the scene, long press 2s save.

#### R17 4 zone CCT remoter



All on/off: Turn on/off all 4 zone light.

1.2.3.4 zone on/off: Turn on/off zone light.

at the same time, select current zone. Continuous short press multiple zone on key, can synchronous select multiple zone.

Color temperature+/-:

Adjust color temperature for current selected zone. short press 11 levels.

long press 1-5s continuous 256 levels adjustment. Bright+/-: Adjust brightness for current selected zone,

short press 10 levels. long press 1-5s continuous 256 levels adjustment.

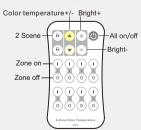
4 color temperature: Get 4 kinds color temperature directly.

4 bright: Get 4 kinds brightness directly.

2 Scene: Short press run the scene, long press 2s save.

4 zone run or save synchronously.

#### R22 8 zone CCT remoter



All on/off: Turn on/off all 8 zone light.

1,2,3,4,5,6,7,8 zone on/off: Turn on/off zone light, at the same time, select current zone.

Continuous short press multiple zone on key. can synchronous select multiple zone.

Color temperature+/-:

Adjust color temperature for current selected zone, short press 11 levels.

long press 1-5s continuous 256 levels adjustment.

Bright+/-: Adjust brightness for current selected zone, short press 10 levels.

long press 1-5s continuous 256 levels adjustment.

2 Scene: Short press run the scene, long press 2s save. 8 zone run or save synchronously.

## Malfunctions analysis & troubleshooting

Malfunctions	Causes	Troubleshooting
No response from the remoter	The battery has no power.     Beyond controllable distance.     The controller did not match the remoter.	Replace battery.     Reduce remote distance.     re-match the remoter.

## Safety & Warnings

- 1. When installing battery, pay attention to the battery positive and negative polarity.
- 2. When remote distance becomes smaller and insensitive, replace the battery.
- 3. A long time without the remote control, remove the battery.
- 4. Gently handle remoter, beware of falling.
- 5. This product is suitable for cleaning, drying, and suitable temperature.

## Warranty Agreement

- 1. 3-year warranty:
- The warranty is for free repair or replacement and covers manufacturing faults only.
- Do not include fees of on site maintenance and consumable parts.
- 2. Limited Warranty
- · Artificial damage caused by improper use, such as use inappropriate power supply, improper accessories, improper installation, did not follow the instructions, error using or nealigence.
- Any damages caused by force majeure, such as natural disaster, abnormal voltage.
- The normal use of products caused by aging, wear and tear, but it does not affect the normal use.